

1747 N. Market Blvd., Suite 180 Sacramento, CA 95834 P 916.515.5200 F 916.928.2204 www.acupuncture.ca.gov



ACUPUNCTURE BOARD

LICENSING COMMITTEE MEETING

AGENDA

Thursday, December 9, 2021 9:30 a.m. to 11:30 a.m. or until the completion of business

LOCATION:

Web Ex Teleconference

https://dca-meetings.webex.com/dcameetings/j.php?MTID=mfc46845f64d543839148894f03dcd15d

Important Notices to the Public

The Acupuncture Board (Board) will hold a public meeting via WebEx Events. To participate in the WebEx Events meeting, please log on at website listed under Location (see above) on the day of the meeting:

In accordance with Government Code Section 11133, this meeting will be held by teleconference with no physical public locations.

Committee Members

Dr. Amy Matecki, M.D., L.Ac. Hyun "Francisco" Kim, M.S., L.Ac.

ACTION MAY BE TAKEN ON ANY ITEM LISTED ON THE AGENDA

- 1. Call to Order, Roll Call, and Establishment of Quorum (Dr. Amy Matecki, Chair)
- 2. Chair's Remarks (Matecki, Chair)
 - Welcoming message and meeting information
- 3. Public Comment on Items Not on the Agenda (Matecki)
- 4. Review Current Curriculum Standards to Ensure They Prepare Licensees for Entry Level Practice and Consumer Safety
 - A. Discussion and Potential Recommendation on Minimum Hours of Instruction and Curriculum Subject Areas Related to Herbs to Determine if Qualifications and

Procedures for Safe Prescription and Use of Herbs Under Current Curriculum Standards are Sufficient (Herdt)

B. Discussion and Potential Recommendation on Minimum Hours of Instruction and Curriculum Subject Areas Related to Tai Chi and Qigong (Exercise Therapy) for Pain Management to Determine if Current Curriculum Standards are Sufficient (Herdt)

5. Future Agenda Items (Matecki)

6. Adjournment (Matecki)

Informational Notes:

Discussion and action may be taken on any item on the Committee meeting agenda. The agenda, as well as any available meeting materials, can be found on the California Acupuncture Board website: <u>www.acupuncture.ca.gov.</u> The time and order of agenda items are approximate and subject to change at the discretion of the Committee Chair and/or Board President; agenda items scheduled for a particular day may be moved or continued to an earlier or later noticed meeting day to facilitate the effective transaction of business.

In accordance with the Bagley-Keene Open Meeting Act, all meetings of the Board are open to the public. The Board plans to webcast this committee meeting at: <u>https://thedcapage.wordpress.com/webcasts/</u>. Webcast availability cannot, however, be guaranteed due to limitations on resources or other technical difficulties that may arise. Adjournment, if it is the only item that occurs after a closed session, may not be webcast.

Government Code section 11125.7 provides the opportunity for the public to address each agenda item during discussion or consideration by the Committee or prior to the Committee taking any action on said item. Members of the public will be provided appropriate opportunities to comment on any issues before the Committee, but the Committee Chair may, at his or her discretion, apportion available time among those who wish to speak. Individuals may appear before the Committee to discuss items not on the agenda; however, the Committee can neither discuss nor take official action on these items at the time for the same meeting. (Gov. Code, §§ 11125, 11125.7(a).)

Board meetings are open to the public and are held in barrier free facilities that are accessible to those with physical disabilities in accordance with the Americans with Disabilities Act (ADA). If you are a person with a disability requiring disability-related modifications or accommodations to participate in the meeting, including auxiliary aids or services, please contact the Board at (916) 515-5200; Fax: (916) 928-2204. Requests should be made as soon as possible, but at least five (5) working days prior to

the scheduled meeting. You may also dial a voice TTY/TDD Communications Assistant at (800) 322-1700 or 7-1-1.

HOW TO – Join – DCA WebExEven



The following contains instructions to join a WebEx event hosted by the Department of Consumer Affairs (DCA).

NOTE: The preferred audio connection to our event is via telephone conference and not the microphone and speakers on your computer. Further guidance relevant to the audio connection will be outlined below.

1. Navigate to the WebEx event link provided by the DCA entity (an example link is provided below for reference) via an internet browser.

Example link: https://dca-ca.webex.com/dca-ca/onstage/g.php?MTID=eb0a73a251f0201d9d5ef3aaa9e978bb5

California Department of Technology	⊲ x +							
\leftrightarrow \rightarrow C \cong dca-ca.web	ex.com/mw3300/mywebex/default.do?nome	enu=true&siteurl=dca-ca&	lservice=68trnd=0.5620	03235914354&main_url=h	https%3A%2F%	2Fdca-ca.webex.com%2Fec3	3300%2Feventcenter%2Feven	t%2FeventAction.do%3F
🗰 Apps 🛛 PreProd SimpliGov	Yrod SimpliGov 🛞 Christian Brothers	W3 Web Content Acces	Ferris Bueller's Day	W3 PDF Techniques Te	OCA Passw	ord Rese		
	California Department of CONSUMER Affa	irs						
Event Information	1: 3/26							
Event status:	Started					Join Event Now		
Date and time:	Thursday, March 26, 2020 10:30 am Pacific Daylight Time (San Francisco, Change time zone	GMT-07:00)				To join this event, provide t	the following information.	
Duration:	1 hour					First name:		<u>≞</u>
Description:						Last name:		
						Email address:		
						Event password:		Ð
By joining this event, you a	re accepting the Cisco Webex Terms of Serv	ce and Privacy Statement						
							Join Now	
							- Join by brows	er NEW!
							If you are the host,	start your event.

2. The details of the event are presented on the left of the screen and the required information for you to complete is on the right.

NOTE: If there is a potential that you will participate in this event during a Public Comment period, you must identify yourself in a manner that the event Host can then identify your line and unmute it so the event participants can hear your public comment.

HOW TO – Join – DCA WebExEven



	webex.com/mw3300/mywebex/default.do?nome		_		5500 ALT EVENTSEITER ALT EVENTSEITEREITEREITEREITEREITEREITER
pps 🛛 PreProd Simplio	iov 👿 Prod SimpliGov 🛞 Christian Brothers	W3 Web Content Acces 💿 Ferris Bueller's [Day W3 PDF Techniques Te	OCA Password Rese	
Event Informati	California Department of Consumer Affa	irs			
vent status:	Started			Join Event Now	
vent status: ate and time:	 Started Thursday, March 26, 2020 10:30 am Pacific Daylight Time (San Francisco, <u>Change time zone</u> 	GMT-07:00)		Join Event Now To join this event, provide	the following information.
ate and time:	Thursday, March 26, 2020 10:30 am Pacific Daylight Time (San Francisco,	GMT-07:00)			the following information. Jason
ate and time: uration:	Thursday, March 26, 2020 10:30 am Pacific Daylight Time (San Francisco, <u>Change time zone</u>	GMT-07:00)		To join this event, provide	
ate and time: uration:	Thursday, March 26, 2020 10:30 am Pacific Daylight Time (San Francisco, <u>Change time zone</u>	GMT-07:00)		To join this event, provide First name:	Jason
ate and time: uration: escription:	Thursday, March 26, 2020 10:30 am Pacific Daylight Time (San Francisco, <u>Change time zone</u> 1 hour			To join this event, provide First name: Last name:	Jason Piccione
ate and time: uration: escription:	Thursday, March 26, 2020 10:30 am Pacific Daylight Time (San Francisco, <u>Change time zone</u>			To join this event, provide First name: Last name: Email address:	Jason Piccione jason.piccione@dca.ca.gov
ate and time: uration: escription:	Thursday, March 26, 2020 10:30 am Pacific Daylight Time (San Francisco, <u>Change time zone</u> 1 hour			To join this event, provide First name: Last name: Email address:	Jason Piccione jason.piccione@dca.ca.gov
ate and time: uration: escription:	Thursday, March 26, 2020 10:30 am Pacific Daylight Time (San Francisco, <u>Change time zone</u> 1 hour			To join this event, provide First name: Last name: Email address:	Jason Piccione jason.piccione@dca.ca.gov

3. Click the 'Join Now' button.

NOTE: The event password will be entered automatically. If you alter the password by accident, close the browser and click the event link provided again.

4. If you do not have the WebEx applet installed for your browser, a new window may open, so make sure your pop-up blocker is disabled. You may see a window asking you to open or run new software. Click 'Run'.



Depending on your computer's settings, you may be blocked from running the necessary software. If this is the case, click 'Cancel' and return to the browser tab that looks like the window below. You can bypass the above process.



Starting Webex...



Still having trouble? Run a temporary application to join this meeting immediately.

- 5. To bypass step 4, click 'Run a temporary application'.
- 6. A dialog box will appear at the bottom of the page, click 'Run'.

you want to run or save .mn,407	5687244.513108137.MC	.1-1.SDJTSwAAAAA	g8PSQLQ0WuJ18Los1	V6ZPPCxIUywLQCEnI-c	Ozc2exe (293	KB) from (mn.we	bex.com
						1		
					Pum	Cause .		Cancel

The temporary software will run, and the meeting window will open.

7. Click the audio menu below the green 'Join Event' button.

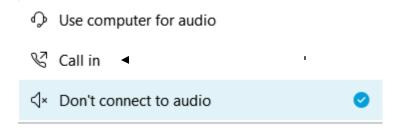
Cisco Webex Events		0 ×
	Another test 12:00 PM - 1:00 PM	
	JP	
	Join Event	I
	√× Don't connect audio ∨	

Page 5 of 10

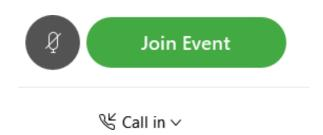
HOW TO – Join – DCA WebExEven



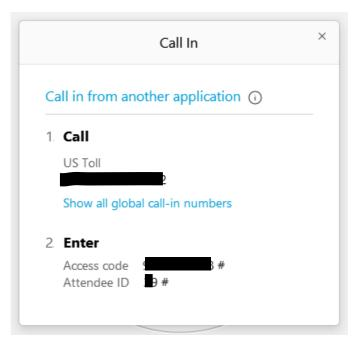
8. When the audio menu appears click 'Call in'.



9. Click 'Join Event'. The audio conference call in information will be available after you join the Event.



10. Call into the audio conference with the details provided.

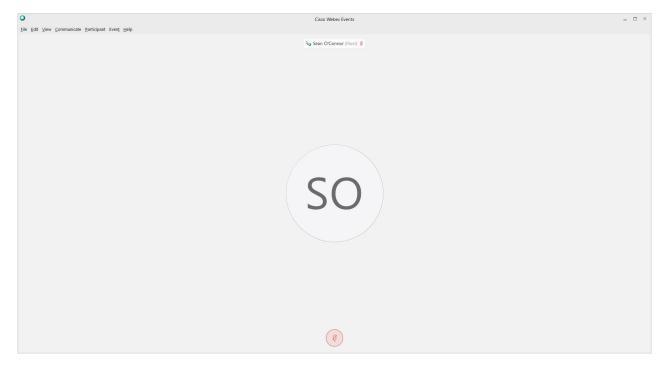




NOTE: The audio conference is the preferred method. Using your computer's microphone and speakers is not recommended.

Once you successfully call into the audio conference with the information provided, your screen will look like the screen below and you have joined the event.

Congratulations!



NOTE: Your audio line is muted and can only be unmuted by the event host.

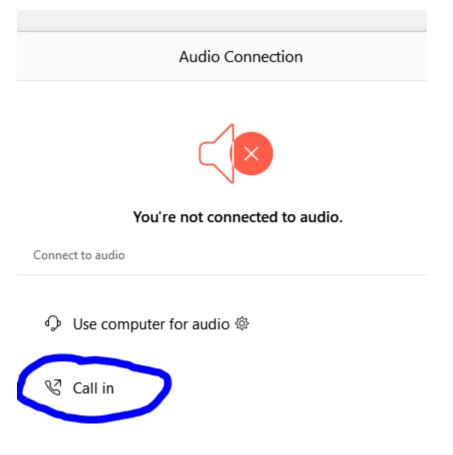
If you join the meeting using your computer's microphone and audio, or you didn't connect audio at all, you can still set that up while you are in the meeting.

Select 'Communicate' and 'Audio Connection' from top left of your screen.



0						
<u>F</u> ile	<u>E</u> dit	<u>V</u> iew		<u>P</u> articipant	Even <u>t</u>	<u>H</u> elp
0			<u>A</u> udio Cor	nnection		
					_	

The 'Call In' information can be displayed by selecting 'Call in' then 'View'



You will then be presented the dial in information for you to call in from any phone.



Participating During a Public Comment Period

At certain times during the event, the facilitator may call for public comment. If you would like to make a public comment, click on the 'Q and A' button near the bottom, center of your WebEx session.



This will bring up the 'Q and A' chat box.

NOTE: The 'Q and A' button will only be available when the event host opens it during a public comment period.

HOW TO – Join – DCA WebEx Event



Cisco Webex Events			-	ð ×	¢
sean O'Connor (Host) ?	∂	 ✓ Q&A All (4) Sean O'Connor - 12:19 PM Q: I would like to speak about this issue Ryan Yaughn - 12:21 PM A: Unmuting you Ryan Yaughn - 12:21 PM A: This question has been answered verbally. Jason Priccine - 12:20 PM Q: I would like to talk_mry line is JP Sean O'Connor - 12:29 PM Q: I have comment Sean O'Connor - 12:31 PM A: unmuting you now Jason Piccine - 12:31 PM Q: I have a comment Sean O'Connor - 12:32 PM 		×	
	-	A: This question has been answered verbally. Act: All Panelists Select a panelist in the Ask menu first and then type your question here. There's a 256-character limit.	Se	end	

To request time to speak during a public comment period, make sure the 'Ask' menu is set to 'All panelists' and type 'I would like to make a public comment'.

Attendee lines will be unmuted in the order the requests were received, and you will be allowed to present public comment.

NOTE: Your line will be muted at the end of the allotted public comment duration. You will be notified when you have 10 seconds remaining.